### The Annual Quality Assurance Report (AQAR) of the IQAC

All NAAC accredited institutions will submit an annual self-reviewed progress report to NAAC, through its IQAC. The report is to detail the tangible results achieved in key areas, specifically identified by the institutional IQAC at the beginning of the academic year. The AQAR will detail the results of the perspective plan worked out by the IQAC.

		Part – A
<b>1. Details of the Institutio</b> 1.1 Name of the Institution	n	Maharaja's College
1.2 Address Line 1		Park Avenue
Address Line 2		
City/Town		Ernakulam
State		Kerala
Pin Code		682011
Institution e-mail address		principal@maharajas.ac.in
Contact Nos.		0484 2363038
Name of the Head of the Institution	on:	Dr. Latha Raj
Tel. No. with STD Code:		0484 2363038
Name of the IQAC Co-ordinator	:	Rita Manuel
Mobile	:	9446673857
IQAC e-mail address	:	iqac@maharajas.ac.in
1.3 NAAC Track ID (For ex. MHCC	OGN 18	879)
1.4 NAAC Executive Committee No (For Example EC/32/A&A/143 da This EC no. is available in the rig of your institution's Accreditation	ated 3-5 ght corn	5-2004. her- bottom

1.5 Website address:

www.maharajas.ac.in

#### 1.6 Accreditation Details

Sl. No.	Cruela	Crada	CGPA	Year of	Validity
51. INO.	Cycle	Grade	COPA	Accreditation	Period
1	1 <sup>st</sup> Cycle	3 Star		2000	2000-2005
2	2 <sup>nd</sup> Cycle	А		2006	2006-2011
3	3 <sup>rd</sup> Cycle	А	3.11	2013	2013-2018

1.7 Date of Establishment of IQAC	:	2000

1.8 AQAR for the yea	r (for example 2010-11)	2013-14
----------------------	-------------------------	---------

1.9 Details of the previous year's AQAR submitted to NAAC after the latest Assessment and Accreditation by NAAC
 NIL
 1.10 Institutional Status

1.10 Institutional Status	: A1	ffiliated	College [elevated to Autonomous College in 2015]
Type of Institution	Co-education	_/	Men Women
	Urban	$\checkmark$	Rural Tribal
Financial Status	Grant-in-aid		UGC 2(f) $$ UGC 12B $$
	Grant-in-aid + S	elf Finar	$\operatorname{Totally}$ Self-financing
1.11 Type of Faculty/Pro	gramme		
Arts 🗸	Science $$	Commerc	ce 🗸 Law 🗌 PEI (Phys Edu)
TEI (Edu)	Engineering	Неа	Ith Science Management
Others (Speci	fy)		

1.12 Name of the Affiliating University (for the Colleges) : Mahatma Gandhi University, Kottayam

#### 1.13 Special status conferred by Central/ State Government-- UGC/CSIR/DST/DBT/ICMR etc

Autonomy by State/Central Govt. / University	
University with Potential for Excellence	UGC-CPE √
DST Star Scheme	UGC-CE
UGC-Special Assistance Programme	DST-FIST
UGC-Innovative PG programmes	Any other (Specify)
UGC-COP Programmes	

## 2. IQAC Composition and Activities

2.1 No. of Teachers	8		
2.2 No. of Administrative/Technical staff	1		
2.3 No. of students			
2.4 No. of Management representatives			
2.5 No. of Alumni			
2. 6 No. of any other stakeholder and community representatives			
2.7 No. of Employers/ Industrialists			
2.8 No. of other External Experts			
2.9 Total No. of members	10		
2.10 No. of IQAC meetings held	4		
2.11 No. of meetings with various stakeholders:	No.	Faculty	2
Non-Teaching Staff Students	Alumni	Others	
2.12 Has IQAC received any funding from UGC d	uring the year?	Yes	No 🗸
If yes, mention the amount			
2.13 Seminars and Conferences (only quality related	ed)		
(i) No. of Seminars/Conferences/ Workshops	S/Symposia organiz	zed by the IQ	AC
Total Nos. 1 International	National 1	State	Institution Level
(ii) Themes			

Quality in Higher Education

#### 2.14 Significant Activities and contributions made by IQAC

Preparation and Distribution of Teacher's Diary and Student Log Books

Conduct of Academic Audit to verify the maintenance of records.

#### 2.15 Plan of Action by IQAC/Outcome

The plan of action chalked out by the IQAC in the beginning of the year towards quality enhancement and the outcome achieved by the end of the year \*

Plan of Action	Achievements					
Implementing Teacher's Diary and	Ensuring record of engagement of					
Log Books	lecture/tutorial/practical hours and other					
	activities					
Academic Audit	Ensuring the proper maintenance of					
	records					
Academic calendar is that of the affiliated university						
Whether the AQAR was placed in statutory body Yes No $$						

Syndicate

Management

2.15

Any other body

Provide the details of the action taken

### Criterion – I

# I. Curricular Aspects

Level of the Programme	Number of existing Programmes	Number of programmes added during the yearNumber of self-financin programmes		Number of value added / Career Oriented programmes
PhD	11	NIL	NIL	NIL
PG	20	NIL	NIL	NIL
UG	19	NIL	2	NIL
PG Diploma	NIL	NIL	NIL	NIL
Advanced Diploma	NIL	NIL	NIL	NIL
Diploma	NIL	NIL	NIL	NIL
Certificate	NIL	NIL	NIL	NIL
Others	NIL	NIL	NIL	15
Total	50		2	15
Interdisciplinary	NIL	NIL	NIL	NIL
Innovative	NIL	NIL	NIL	NIL

#### 1.1 Details about Academic Programmes

1.2 (i) Flexibility of the Curriculum: CBCS/Core/Elective option / Open options(ii) Pattern of programmes:

Pattern	Number of programmes
Semester	All UG and PG Programmes
Trimester	
Annual	

 1.3 Feedback from stakeholders\*
 Alumni
 Parents
 Employers
 Students
 √

 (On all aspects)
 Mode of feedback
 :
 Online
 Manual
 ✓
 Co-operating schools (for PEI)

1.4 Whether there is any revision/update of regulation or syllabi, if yes, mention their salient aspects.

Following University Curriculum and Syllabus

1.5 Any new Department/Centre introduced during the year. If yes, give details.

NIL

# **Criterion – II** 2. Teaching, Learning and Evaluation

2.1 Total No. of	-			6					0			
permanent faculty	Total	A	sst. Pro	ofessors	Asso	ciate Pr	ofessor	s Pro	ofessors	Ot	ners	
	171		113		57					1		
2.2 No. of permanent faculty with Ph.D.				82								
2.3 No. of Faculty Positions		Asst.		Associate		Professors (		Others	Others		Total	
Recruited (R) and Vacant (V	•)	Profes	sors	Professe	ors							
during the year		R	V	R	V	R	V	R	V	R	V	
	F											

2.4 No. of Guest and Visiting faculty and Temporary faculty

2.5 Faculty participation in conferences and symposia:

No. of Faculty	International level	National level	State level
Attended	25	186	31
Presented papers	10	56	20
Resource Persons	0	28	44

2.6 Innovative processes adopted by the institution in Teaching and Learning:

**ICT Enabled learning** Emphasis on student projects


- 2.7 Total No. of actual teaching days during this academic year
- 2.8 Examination/ Evaluation Reforms initiated by the Institution (for example: Open Book Examination, Bar Coding, Double Valuation, Photocopy, Online Multiple Choice Questions)
- 2.9 No. of faculty members involved in curriculum restructuring/revision/syllabus development as member of Board of Study/Faculty/Curriculum Development workshop
- 2.10 Average percentage of attendance of students

**Open Book Internal Exams in** some Departments

46

84

20



185

2.11 Course/Programme wise distribution of pass percentage :

Title of the Programme	Total no. of students		]	Division		
_	appeared	Distinction %	I %	II %	III %	Pass %
B. A. Arabic	19		22	32	16	68
B. Sc. Botany	31		48	1	45	84
B. Sc, Chemistry [Model I]	24		42	41		83
B. Sc. Chemistry [Model III]	25		42	26		68
B. Com.	24		75	25		100
B. A. Economics	44	15	81		4	93
B. A. English	24		21	42	33	96
B. A. Hindi	40	25	20	46		91
B. A. History	46		25	58		83
B. A. Islamic History	30		13	27	9	50
B. A. Malayalam	36	3	19	19	3	44
B. Sc. Mathematics	27	15	19	19	11	76
B. A. Music	4			33	33	67
B. A. Philosophy	37	4	19	28		51
B. Sc. Physics	44		11	34	15	61
B. Sc. Physics Instrumentation	29		20	17	17	54
B. A. Political Science	48		17	21	11	50
B. A. Sanskrit	14		21	29		50
B. Sc. Zoology	28	4	21	18	18	61
MA Arabic	9	11	22			33
M. Sc. Botany	9		3	40	14	67
M. Sc. Chemistry [Pure]	10		40	50		90
M. Sc. Chemistry Anal.	11		27	64		91
M. Sc. Chemistry Pharma	5		60	40		100
M. Sc. Chemistry Applied	5		60	40		100
M. A. Economics	14		100			93
M. A. English	17	6	65			71
M. A. Hindi	12	30	50	10		90
M. A. History	14		93			93
M. A. Islamic History	14	7	7	7	36	57
M. A. Malayalam	18	6	22	30	14	72
M. Sc. Mathematics	18	56	5	16		77
M. A. Philosophy	10	30	20			50
M. Sc. Physics	19		1	21	10	36
M. A. Political Science	21		43	23		67
M. A. Sanskrit	8		13	6		88
M. Sc. Statistics	10	90	10			100
M. Sc. Zoology	7		29	1		29

2.12 How does IQAC Contribute/Monitor/Evaluate the Teaching & Learning processes :

Regularly meeting with department heads, verifying teacher's diary/student logs and annually conducting academic audit

Faculty / Staff Development Programmes	Number of faculty benefitted
Refresher courses	5
UGC – Faculty Improvement Programme	8
HRD programmes	0
Orientation programmes	8
Faculty exchange programme	0
Staff training conducted by the university	0
Staff training conducted by other institutions	6
Summer / Winter schools, Workshops, etc.	29
Others	5

2.13 Initiatives undertaken towards faculty development

#### 2.14 Details of Administrative and Technical staff

Category	Number of Permanent Employees	Number of Vacant Positions	Number of permanent positions filled during the Year	Number of positions filled temporarily
Administrative Staff	58	2	2	
Technical Staff				

### Criterion – III

### 3. Research, Consultancy and Extension

3.1 Initiatives of the IQAC in Sensitizing/Promoting Research Climate in the institution

Orientation Programmes

3.2

Details regarding major projects

	Completed	Ongoing	Sanctioned	Submitted
Number			3	2
Outlay in Rs. Lakhs			2108600	520000

3.3 Details regarding minor projects

	Completed	Ongoing	Sanctioned	Submitted
Number	4	19	13	4
Outlay in Rs. Lakhs	355000	1035000	1090000	-
Details on research publications				

3.4

			~ 1
	International	National	Others
Peer Review Journals	28	27	14
Non-Peer Review Journals	2	14	5
e-Journals	6	8	0
Conference proceedings	1	12	5

3.5 Details on Impact factor of publications:

Range

Average

h-index

Nos. in SCOPUS

3.6 Research funds sanctioned and received from various funding agencies, industry and other organisations

Nature of the Project	Duration Year	Name of the funding Agency	Total grant sanctioned	Received
Major projects	2	UGC	21008600	21008600
Minor Projects	2	UGC	1090000	854000
Interdisciplinary Projects				
Industry sponsored				
Projects sponsored by the University/ College				
Students research projects (other than compulsory by the University)				
Any other(Specify)				
Total				

3.7 No. of books published i) With ISBN No. 18 Chapters in Edited Books ii) Without ISBN No. 3

8

3.8 No.	of University Depar	rtmer	nts receiving fu	nds from				
	· · · · ·	UGC	C-SAP	CAS		DST-FI	IST	1
		DPE				DBT Se	cheme/fund	ls
3.9 For	3.9 For colleges Autonomy CPE $\checkmark$ DBT Star Schem			ar Scheme				
		NICE		CE		A	1	
		INSF	IRE	CE		Any Ot	her (specif	y)
3.10 Revenue generated through consultancy NIL								
5.10 100								
3.11 No. of conferences organized by the Institution : 23								
	Level	_	International	National	State	University	College	
	Number		0	23	2	0	13	
	Sponsoring agenci	es	DCE, KGST	ГЕ	1			
3.12 No	. of faculty served a	ıs exp	perts, chairperse	ons or reso	urce pers	ons	54	
3.13 No	or of collaborations		Internati	ional 1	Nati	onal 2	Any	other 0
2 1 4 N -	of links and smaller	1 .1		NIL				
	of linkages created		••••					
	tal budget for resear		•		r		· / 0 11	
	n Funding agency		133600	From N	lanagem	ent of Univer	sity/Colleg	<i>g</i> e
Tota	1	2	133600					
3 16 N	of patents receive	d thi	- Veor					

3.16 No. of patents received this year

Type of Patent		Number
National	Applied	NIL
Inational	Granted	NIL
International	Applied	NIL
International	Applied Granted Applied Granted Applied	NIL
Commercialised	Applied	NIL
Commercialised	Granted	NIL

3.17 No. of research awards/ recognitions received by faculty and research fellows Of the institute in the year

Total	International	National	State	University	Dist	College
35	0	1	4	30	0	0

3.18 No. of faculty from the Institution who are Ph. D. Guides and students registered under them

34	
80	

13

3.19 No. of Ph.D. awarded by faculty from the Institution

3.20 No	o. of Research scholars r	eceiving the Fello	wships (Newly enr	olled + e	xisting ones)	
	JRF 9	SRF 0	Project Fellows	0	Any other 4	
3.21 No	o. of students Participate	ed in NSS events:				
			University level	66	State level 6	
			National level	1	International level	0
3.22 No	b. of students participate	ed in NCC events:				
			University level	54	State level	2
			National level	28	International lev	el 1
3.23 No	o. of Awards won in NS	SS:				
			University level	3	State level	3
			National level	0	International level	0
3.24 No	o. of Awards won in NO	CC:				
			University level	0	State level	0
			National level	3	International level	0
3.25 No	o. of Extension activities	sorganized				
	University forum	College f	forum 5			
	NCC	NSS		Ang	y other	

3.26 Major Activities during the year in the sphere of extension activities and Institutional Social Responsibility

NSS and NCC camps were conducted with due emphasis on social responsibility.

# Criterion – IV

### 4. Infrastructure and Learning Resources

4.1 Details of increase in infrastructure facilities:

Facilities	Existing	Newly created	Source of Fund	Total
Campus area	25 Acres	NIL	Govt	25 Acres
Class rooms	96	NIL		
Laboratories	18	NIL		
Seminar Halls	7	NIL		
No. of important equipments purchased $(\geq 1-0 \text{ lakh})$ during the current year.		6	DCE	
Value of the equipment purchased during the year (Rs. in Lakhs)		2060000	DCE	
Others		NIL		

#### 4.2 Computerization of administration and library

Office and library is provided with ICT facilities including computers, multi function printers and training

#### 4.3 Library services:

-	Existing		Newly	Newly added		otal
	No.	Value	No.	Value	No.	Value
Text Books	111327	4500000	228	123875	111555	4623875
Reference Books	12370	500000	25	13764	12395	513764
e-Books	90000+	5750			90000+	5750
Journals						
e-Journals	6000+	5750			6000+	5750
Digital Database	1	5750			1	5750
CD & Video						
Others (specify)						


#### 4.4 Technology up gradation (overall)

	Total Computers	Computer Labs	Internet	Browsing Centres	Computer Centres	Office	Depart- ments	Others
Existing	97	3	19	1	1	20	19	0
Added	6	1						
Total	103	4	19	1	1	20	19	0

4.5 Computer, Internet access, training to teachers and students and any other programme for technology upgradation (Networking, e-Governance etc.)

Steps initiated for train teachers, students and non teaching staff in ICT environment

- 4.6 Amount spent on maintenance in lakhs :
  - i) ICT
  - ii) Campus Infrastructure and facilities
  - iii) Equipments
  - iv) Others



Total: 12400


### Criterion – V

### 5. Student Support and Progression

5.1 Contribution of IQAC in enhancing awareness about Student Support Services

Conducted induction programme for students regarding CCSS and Student Support Services

5.2 Efforts made by the institution for tracking the progression



#### 5.3 (a) Total Number of students

UG	PG	Ph. D.	Others
1795	527	145	
1/93	327	143	

- (b) No. of students outside the state
- (c) No. of international students



41

Men	No	%	Women ———	No	%
	816	45		979	55

	Last Year						ſ	This Year	r		
General	SC	ST	OBC	Physically Challenged	Total	General	SC	ST	OBC	Physically Challenged	Total
485	410	114	1005	71	2019	528	421	121	1128	40	2467

Demand ratio 20 Dropo

Dropout % 9

5.4 Details of student support mechanism for coaching for competitive examinations (If any)

_	Regularly conducting NET coaching classes and orientation for other competitive examinations at different departments							
No. c	No. of students beneficiaries 302							
5.5 No. of s	students qualified	d in these exam	ninations					
NET	17	SET/SLET	4	GATE	0	CAT	1	
IAS/IP	S etc 0	State PSC	6	UPSC	2	Others	2	

5.6 Details of student counselling and career guidance

Students counselling and career guidance cell functions at the college and provides necessary support to the students

No. of students benefitted 329

#### 5.7 Details of campus placement


	Off Campus		
Number of Organizations Visited	Number of Students Participated	Number of Students Placed	Number of Students Placed
1	20	0	4

#### 5.8 Details of gender sensitization programmes

Programmes were organised by Women's Cell towards gender sensitisation and empowerment.

#### 5.9 Students Activities

5.9.1 No. of students participated in Sports, Games and other events



5.9.2	No. of medals /awards	won by students in Spor	rts, Games and other events
-------	-----------------------	-------------------------	-----------------------------

Sports : State/ University level 1	.5 National level	1 International level	1
Cultural: State/ University level 2	26 National level	0 International level	3

#### 5.10 Scholarships and Financial Support

	Number of students	Amount
Financial support from institution	5	10000
Financial support from government	1328	Full Fee Reimbursement
Financial support from other sources	186	241144
Number of students who received International/ National recognitions	0	NIL

5.11	Student organised / initiatives			
Fairs	: State/ University level	National level		International level
	5			
Erchik	ition. State/ University laval	National laval		International level
EXIIIU	ition: State/ University level	National level		International level
5.12	No. of social initiatives undertaken by	the students	31	

5.13 Major grievances of students (if any) redressed:

Condonation of attendance on medical and other permissible grounds

### **Criterion – VI**

### 6. Governance, Leadership and Management

6.1 State the Vision and Mission of the institution

#### Vision:

To provide quality education to the youth from all sections of the society; especially the deprived and disadvantaged, and to mould them into responsible citizens capable of serving the nation

Mission:

- To provide human resource development at the UG and PG levels with multioptional facilities in different disciplines
- To motivate the urban, semi-urban and rural youth towards further pursuit of knowledge
- To equip them to serve the nation in its march towards self sufficiency and progress in all areas of human endeavour
- To ensure that our knowledge and expertise serve the needs of the society at large through multi-prolonged extension activities

6.2 Does the Institution has a management Information System

No

6.3 Quality improvement strategies adopted by the institution for each of the following:6.3.1 Curriculum Development

Following University Prescribed Curriculum

6.3.2 Teaching and Learning

ICT Enabled learning Student centred learning

6.3.3 Examination and Evaluation

**Following University** 

6.3.4 Research and Development

Research Committee governing the progress of research in the different departments as approved centres of the university

6.3.5 Library, ICT and physical infrastructure / instrumentation

Library automation in progress

6.3.6 Human Resource Management

**Government Norms** 

6.3.7 Faculty and Staff recruitment

State Government Norms

6.3.8 Industry Interaction / Collaboration

Different departments planning to collaborate further for joint ventures

#### 6.3.9 Admission of Students

Centralised Online Admission Envisioned

6.4 Welfare schemes for

Teaching	Staff Hostel
Non teaching	Staff Hostel
Students	Better Amenities

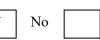
N. A.

Yes

6.5 Total corpus fund generated

6.6 Whether annual financial audit has been done

No



6.7 Whether Academic and Administrative Audit (AAA) has been done?

Audit Type	External		Internal	
	Yes/No	Agency	Yes/No	Authority
Academic	No		Yes	IQAC
Administrative	Yes	State Govt	No	

6.8 Does the University/ Autonomous College declares results within 30 days?

For UG Programmes

For PG Programmes

 No	-
110	$\checkmark$
	·
 No	
110	$\checkmark$
	No No No

6.9 What efforts are made by the University/ Autonomous College for Examination Reforms?

University have appointed committees to study the problems and prospects

6.10 What efforts are made by the University to promote autonomy in the affiliated/constituent colleges?

Proposals called for

6.11 Activities and support from the Alumni Association

Strong alumni activities in the banner of OSA [Old Students Association] and AOM [Alumni of Maharaja's]

6.12 Activities and support from the Parent - Teacher Association

**Regular Induction and Orientation Programmes for Students** 

6.13 Development programmes for support staff

Government Training at IMG

6.14 Initiatives taken by the institution to make the campus eco-friendly

Restricting the use of Plastics and processing waste

# Criterion – VII

#### 7. Innovations and Best Practices

7.1 Innovations introduced during this academic year which have created a positive impact on the functioning of the institution. Give details.

Academic Audit

7.2 Provide the Action Taken Report (ATR) based on the plan of action decided upon at the beginning of the year

Conducted Academic Audit at the end of the year to review the performance of departments

7.3 Give two Best Practices of the institution (please see the format in the NAAC Self-study Manuals)

7.4 Contribution to environmental awareness / protection

Orientation Classes and Celebration of Environment Day

7.5 Whether environmental audit was conducted?

	No	$\checkmark$
--	----	--------------

Yes

7.6 Any other relevant information the institution wishes to add.

Proposals submitted for Autonomous Status

#### 8. Plans of institution for next year

	Proposal submitted for autonomous status	
Nam	e & Signature of the Coordinator, IQAC:	Dr. Vineeth. K. M.
Nan	ne and Signature of the Chairperson, IQAC	Dr. K. N. Krishnakumar